

MoCA Band Pass Filter 500 - 3000 MHz

Rev. V2

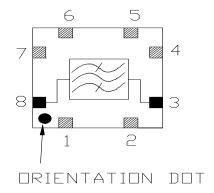
Features

- Surface Mount
- 75 Ohm
- RoHS* Compliant
- Pb Free
- MoCA Application

Description

M/A-COM Technology Solutions' MAFL-011003 is a surface mount Band Pass Filter unit designed for MoCA applications.

Functional Schematic



Electrical Specifications: Z0 = 75Ω, TA = 25°C, P_{in} = 0dBm

	Min	Тур	Max
dB	-35	-37	-
dB	-28.5	-30	-
dB	-32	34	-
dB	-37	40	-
dB	-	-1.5	-3
dB	-9.5	-10	-
dB	-9.5	-10	_
	dB dB dB dB	dB -28.5 dB -32 dB -37 dB -	dB -28.5 -30 dB -32 34 dB -37 40 dB1.5 dB -9.5 -10

Parameter	Units	Target Max
Pass Band Flatness		
Any 50MHz band from 675 - 850 MHz	dB	0.5 P-P
650-700 MHz	dB	1.5 P-P
825-875 MHz	dB	1.5 P-P

Recommended Maximum Ratings

Parameter	Value
Storage Temperature	-40C to +85°C
Operating Temperature	-40C to +85°C
DC Current	30mA
RF Power	+23.9dBm (250mW)
Transient Voltage	200V

Full temperature plots are available on request.

Pin Configuration

Function	Pin Number
Common Port (Input)	8
MoCA Port (Output)	3
Ground	1 - 2, 4 - 7
Not connected	-

ADVANCED: Data Sheets contain information regarding a product M/A-COM Technology Solutions is considering for development. Performance is based on target specifications, simulated results, and/or prototype measurements. Commitment to develop is not guaranteed.

PRELIMINARY: Data Sheets contain information regarding a product M/A-COM Technology Solutions has under development. Performance is based on engineering tests. Specifications are typical. Mechanical outline has been fixed. Engineering samples and/or test data may be available. Commitment to produce in volume is not guaranteed.

^{*} Restrictions on Hazardous Substances, European Union Directive 2002/95/EC

[•] North America Tel: 800.366.2266 • Europe Tel: +353.21.244.6400

[•] India Tel: +91.80.43537383

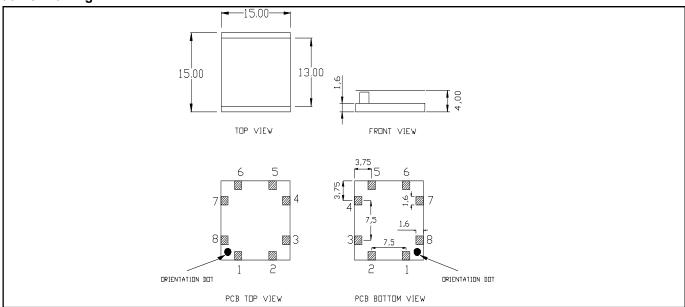
[•] China Tel: +86.21.2407.1588



MoCA Band Pass Filter 500 - 3000 MHz

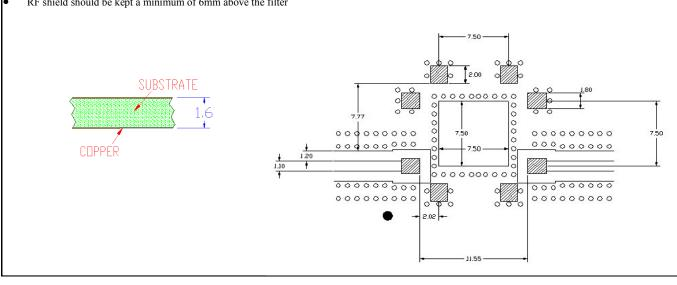
Rev. V2

Outline Drawing:



Recommended PCB layout & Configuration

- Track dimension = 1.1mm
- Gap dimension = 1.2mm
- It is not recommended to run tracks under the filter unless they are greater than 1.6mm below the base
- Ground should be 1.6mm below the base of the filter
- Area directly under the filter should be free from copper
- RF shield should be kept a minimum of 6mm above the filter



Dimensions in mm.

Commitment to produce in volume is not guaranteed.

- Tolerance: ±0.1mm unless otherwise noted.
- 3. Model number and lot code printed on reel.
- Plating finish: ENIG on both sides, 0.05 to 0.1 µm gold over 3 to 6 µm nickel

ADVANCED: Data Sheets contain information regarding a product M/A-COM Technology Solutions is considering for development. Performance is based on target specifications, simulated results, and/or prototype measurements. Commitment to develop is not guaranteed. **PRELIMINARY:** Data Sheets contain information regarding a product M/A-COM Technology Solutions has under development. Performance is based on engineering tests. Specifications are typical. Mechanical outline has been fixed. Engineering samples and/or test data may be available.

• India Tel: +91.80.43537383

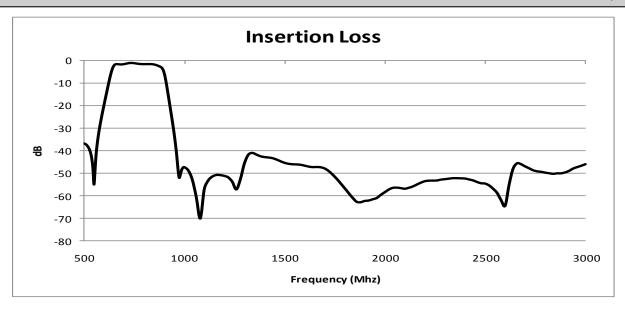
• China Tel: +86.21.2407.1588 Visit www.macomtech.com for additional data sheets and product information.


[•] North America Tel: 800.366.2266 • Europe Tel: +353.21.244.6400

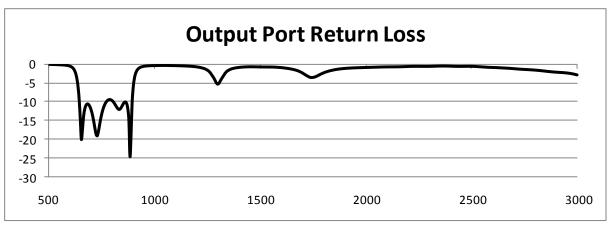


MoCA Band Pass Filter 500 - 3000 MHz

Rev. V2







[•] India Tel: +91.80.43537383

[•] China Tel: +86.21.2407.1588 Visit www.macomtech.com for additional data sheets and product information.



MoCA Band Pass Filter 500 - 3000 MHz

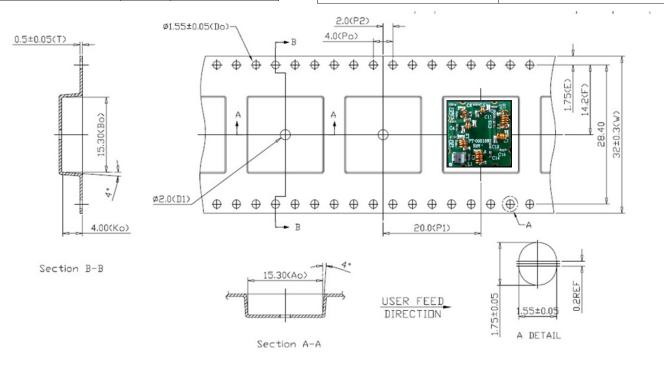
Rev. V2

Tape & Reel Information

Parameter	Units	Value
Qty per reel	-	500
Reel size	mm	330

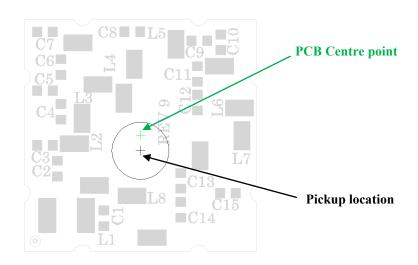
Ordering Information

Part Number	Description
MAFL-011003	Tape & Reel
MAFL-011003-TB	Customer Evaluation Board



Recommended Pick up location

The pickup location must be offset from the centre of the part by 1mm in 1 axis due to the location of the surface mount components.



India Tel: +91.80.43537383
 China Tel: +96.21.2407.1588
 Visit www.macomtech.com for additional data sheets and product information.