FR60 FAMILY SOCKET ADAPTER BOARD EMA-MB91F465X-NLS-100M20

USER GUIDE



Revision History

Date	Issue		
28.11.2006	V1.00, RH/AW, First Release		
02.03.2007	V1.1 Recycling Note added		
15.03.2007	V1.2 J100 Description added		
16.01.2009	V1.3, CEy		
	Description for EMA-MB91FV460B-001 and functional restrictions added		

Schematic version: 1.4 PCB version: 1.0

This document contains 15 pages.

Warranty and Disclaimer

To the maximum extent permitted by applicable law, Fujitsu Microelectronics Europe GmbH restricts its warranties and its liability for the EMA-MB91F465X-NLS-100M20 Board and all its deliverables (eg. software include or header files, application examples, target boards, evaluation boards, engineering samples of IC's etc.), its performance and any consequential damages, on the use of the Product in accordance with (i) the terms of the License Agreement and the Sale and Purchase Agreement under which agreements the Product has been delivered, (ii) the technical descriptions and (iii) all accompanying written materials. In addition, to the maximum extent permitted by applicable law, Fujitsu Microelectronics Europe GmbH disclaims all warranties and liabilities for the performance of the Product and any consequential damages in cases of unauthorised decompiling and/or reverse engineering and/or disassembling. Note, the EMA-MB91F465X-NLS-100M20 Board and all its deliverables are intended and must only be used in an evaluation laboratory environment.

- 1. Fujitsu Microelectronics Europe GmbH warrants that the Product will perform substantially in accordance with the accompanying written materials for a period of 90 days form the date of receipt by the customer. Concerning the hardware components of the Product, Fujitsu Microelectronics Europe GmbH warrants that the Product will be free from defects in material and workmanship under use and service as specified in the accompanying written materials for a duration of 1 year from the date of receipt by the customer.
- 2. Should a Product turn out to be defect, Fujitsu Microelectronics Europe GmbH's entire liability and the customer's exclusive remedy shall be, at Fujitsu Microelectronics Europe GmbH's sole discretion, either return of the purchase price and the license fee, or replacement of the Product or parts thereof, if the Product is returned to Fujitsu Microelectronics Europe GmbH in original packing and without further defects resulting from the customer's use or the transport. However, this warranty is excluded if the defect has resulted from an accident not attributable to Fujitsu Microelectronics Europe GmbH, or abuse or misapplication attributable to the customer or any other third party not relating to Fujitsu Microelectronics Europe GmbH.
- 3. To the maximum extent permitted by applicable law Fujitsu Microelectronics Europe GmbH disclaims all other warranties, whether expressed or implied, in particular, but not limited to, warranties of merchantability and fitness for a particular purpose for which the Product is not designated.
- 4. To the maximum extent permitted by applicable law, Fujitsu Microelectronics Europe GmbH's and its supplier's liability are restricted to intention and gross negligence.

NO LIABILITY FOR CONSEQUENTIAL DAMAGES

To the maximum extent permitted by applicable law, in no event shall Fujitsu Microelectronics Europe GmbH and its suppliers be liable for any damages whatsoever (including but without limitation, consequential and/or indirect damages for personal injury, assets of substantial value, loss of profits, interruption of business operation, loss of information, or any other monetary or pecuniary loss) arising from the use of the Product.

Should one of the above stipulations be or become invalid and/or unenforceable, the remaining stipulations shall stay in full effect

0 Contents

R	EVISI	ON HISTORY	2
W	ARR	ANTY AND DISCLAIMER	3
0	CON	ITENTS	4
1	OVE	RVIEW	5
	1.1	Abstract	5
	1.2	General Description	5
	1.3	Functional Restrictions	5
2	INST	TALLATION	6
3	SWI	TCHES AND JUMPERS	7
	3.1	Switches and Jumpers overview	7
	3.2	Default Jumper Setting	8
	3.3	Flexray Control (J200)	10
	3.4	ADC control (J101 - J105, J201 - J210)	10
	3.5	External bus / DMA control (J211 - J222)	12
4	MEC	HANICAL DIMENSIONS	. 13
5	INFO	DRMATION IN THE WWW	. 14
6	REC	YCLING	15

1 Overview

1.1 Abstract

The EMA-MB91F465X-NLS-100M20 in combination with the EMA-MB91V460A-002B/-80/003 or EMA-MB91FV460B-001 is a development system for the Fujitsu FR60 MB91V460 Flash microcontroller.

The development system allows the designer immediately to start with the software development before MB91V460 based silicon samples are available.

This board must only be used for test applications in an evaluation laboratory environment.

Before using the EMA-MB91F465X-NLS-100M20 adapter board, make sure that the following packed components have been delivered:

- o 1 pcs. EMA-MB91F465X-NLS-100M20 socket adapter board
- o 1 pcs. YQPACK100SD
- o 5 pcs. Screw M2x12
- 5 pcs. Washer M2, Nylon
- o 1 pcs. User Guide

1.2 General Description

The EMA-MB91F465X-NLS-100M20 in combination with the EMA-MB91V460A-002B/80/003 or EMA-MB91FV460B-001 replaces a MB91F465X microcontroller. In both cases you need the extension board EMA-MB91V460A-100 for the emulation of FlexRay functionality. For further details of the EMA-MB91V460A-002B/-80/003 or EMA-MB91FV460B-001 board please refer to the User Guide of EMA-MB91V460A-002B/-80/003 or EMA-MB91FV460B-001.

In case of EMA-MB91FV460B-001 that has built-in FlexRay support, it is recommended to use the EMA-MB91F460X-100M20 as socket adapter board.

1.3 Functional Restrictions

1.3.1 Valid for EMA-MB91V460A-002B/-80/003

Port P31 (FlexRay signals) cannot be used in GPIO function mode. Furthermore, FlexRay functionality must be emulated via external bus access to extension board EMA-MB91V460A-100

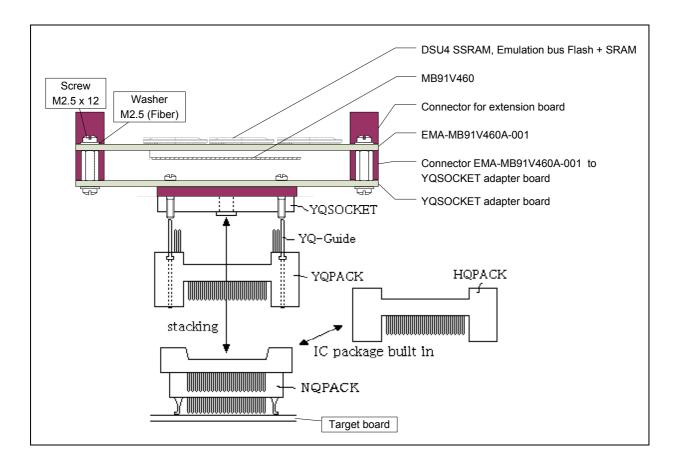
1.3.2 Valid for EMA-MB91FV460B-001

Port P31 (FlexRay signals) cannot be used in GPIO function mode. Furthermore, FlexRay functionality must be emulated via external bus access to extension board EMA-MB91V460A-100

2 Installation

Remove carefully the EMA-MB91F465X-NLS-100M20 board from the shipping carton and check if there are any damages.

Please refer to the attached document "NQPACK/ YQPACK/ HQPACK Technical Information" for installation the socket adapter.



3 Switches and Jumpers

This chapter describes all switches and jumpers that can be modified or accessed on the EMA-MB91F465X-NLS-100M20 board. The default setting is shown with a grey shaded area.

3.1 Switches and Jumpers overview

3.1.1 Flexray Control

Jumper	Description / Function	Default
J100	P14_7J source selection	2-3
J200	P14_7 (FlexRay Stopwatch) pulldown	Open

3.1.2 ADC control

Jumper	Description / Function	Default	
J101	P28_0J source selection	2-3	
J102	P28_1J source selection	2-3	
J103	P28_2J source selection	2-3	
J104	P28_3J source selection	2-3	
J105	P28_4J source selection	2-3	
J201	P26_0 pulldown	Closed	
J202	P26_1 pulldown	Closed	
J203	P26_2 pulldown	Closed	
J204	P26_3 pulldown	Closed	
J205	P26_4 pulldown	Closed	
J206	P28_0 pulldown	Open	
J207	P28_1 pulldown	Open	
J208	P28_2 pulldown	Open	
J209 P28_3 pulldown Op			
J210	J210 P28_4 pulldown Or		

3.1.3 External bus / DMA control

Jumper	Description / Function	Default
J211	P09_4 (CS4#) pulldown	Closed
J212	P09_5 (CS5#) pulldown	Closed
J213	P09_6 (CS6#) pulldown	Closed
J214	P09_7 (CS7#) pulldown	Closed
J215	P09_0 (CS0#) pulldown	Closed
J216	P09_1 (CS1#) pulldown	Closed
J217	J217 P09_2 (CS2#) pulldown	
J218	J218 P09_3 (CS3#) pulldown	
J219	P12_0 (DREQ2) pulldown	Closed
J220	J220 P12_4 (DREQ3) pulldown	
J221 P13_0 (DREQ0) pulldown		Open
J222 P13_4 (DREQ1) pulldown Clo		

3.2 Default Jumper Setting

The following jumper setting is the default setting.

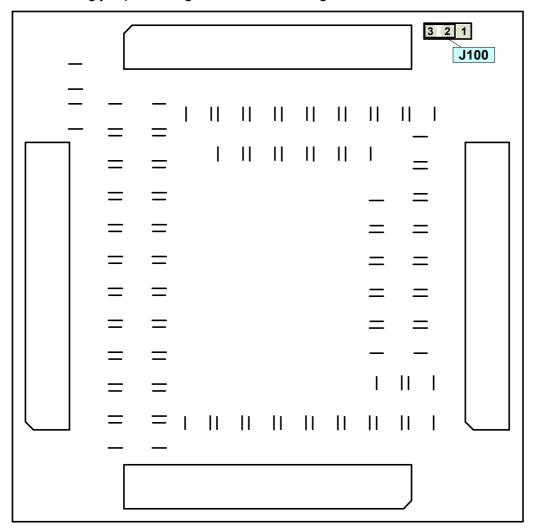


Figure 3-1: Jumper default setting, top

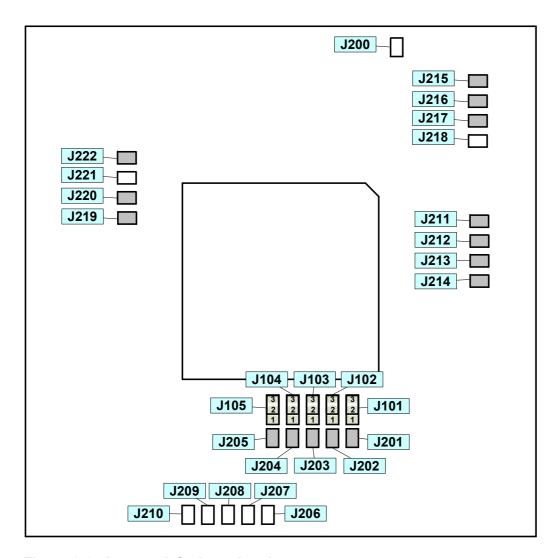


Figure 3-2: Jumper default setting, bottom

3.3 Flexray Control (J200)

The jumper J200 controls the FlexRay StopWatch signal pulldown.

In MB91F465XA series P14_7 is also shared with Stop Watch function of the FlexRay communication controller. This function is not available on the MB91V460A series, but on MB88121B series at the FlexRay extension board (EMA-MB91V460A-100).

Jumper J100 selects if P14_7 (MB91V460A port) is connected to the pin 91 (position 2-3) or Stop watch function (MB88121B port) is connected to the pin 91 (position 1-2).

Jumper	Setting	Description
J100	1-2	P14_7J is connected to FRA_BGE
(P14_7J source selection)	2-3	P14_7J is connected to P14_7
J200	Open	No pulldown
(P14_7 - FlexRay Stopwatch)	Closed	Pulldown

Default: J100: 2-3 J200: open

3.4 ADC control (J101 - J105, J201 - J210)

Jumper	Setting	Description
J101	1-2	P28_0J is connected to P26_0
(P28_0J source selection)	2-3	P28_0J is connected to P28_0
J102	1-2	P28_1J is connected to P26_1
(P28_1J source selection)	2-3	P28_1J is connected to P28_1
J103	1-2	P28_2J is connected to P26_2
(P28_2J source selection)	2-3	P28_2J is connected to P28_2
J104	1-2	P28_3J is connected to P26_3
(P28_3J source selection)	2-3	P28_3J is connected to P28_3
J105	1-2	P28_4J is connected to P26_4
(P28_4J source selection)	2-3	P28_4J is connected to P28_4
J201	Open	No pulldown
(P26_0)	Closed	Pulldown
J202	Open	No pulldown
(P26_1)	Closed	Pulldown
J203	Open	No pulldown
(P26_2)	Closed	Pulldown

J204 (P26_3)	Open	No pulldown
	Closed	Pulldown
J205	Open	No pulldown
(P26_4)	Closed	Pulldown
J206	Open	No pulldown
(P28_0)	Closed	Pulldown
J207	Open	No pulldown
(P28_1)	Closed	Pulldown
J208	Open	No pulldown
(P28_2)	Closed	Pulldown
J209	Open	No pulldown
(P28_3)	Closed	Pulldown
J210	Open	No pulldown
(P28_4)	Closed	Pulldown

Default:

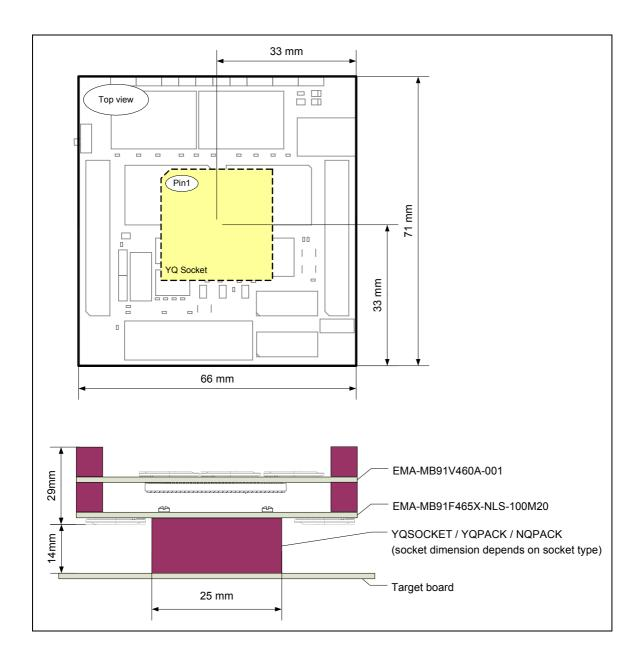
J101 – J105: 2-3 J201 - J205: Open J206 - J210: Closed

3.5 External bus / DMA control (J211 - J222)

Jumper	Setting	Description
J211	Open	No pulldown
(P09_4 - CS4#)	Closed	Pulldown
J212	Open	No pulldown
(P09_5 - CS5#)	Closed	Pulldown
J213	Open	No pulldown
(P09_6 - CS6#)	Closed	Pulldown
J214	Open	No pulldown
(P09_7 - CS7#)	Closed	Pulldown
J215	Open	No pulldown
(P09_0 - CS0#)	Closed	Pulldown
J216	Open	No pulldown
(P09_1 – CS1#)	Closed	Pulldown
J217	Open	No pulldown
(P09_2 - CS2#)	Closed	Pulldown
J218	Open	No pulldown
(P09_3 - CS3#)	Closed	Pulldown
J219	Open	No pulldown
(P12_0 – DREQ2)	Closed	Pulldown
J220	Open	No pulldown
(P12_4 – DREQ3)	Closed	Pulldown
J221	Open	No pulldown
(P13_0 – DREQ0)	Closed	Pulldown
J222	Open	No pulldown
(P13_4 – DREQ1)	Closed	Pulldown

J211 - J217, J219 - J220, J222: Closed J218, J221: Open

4 Mechanical dimensions



5 Information in the WWW

Information about FUJITSU MICROELECTRONICS Products can be found on the following Internet pages:

Microcontrollers (8-, 16- and 32bit), Graphics Controllers Datasheets and Hardware Manuals, Support Tools (Hard- and Software)

http://mcu.emea.fujitsu.com/mcu_portal.htm

Linear Products: Power Management, A/D and D/A Converters

http://www.fujitsu.com/emea/services/microelectronics

Media Products: SAW filters, acoustic resonators and VCOs

http://www.fujitsu.com/emea/services/microelectronics/saw

For more information about FUJITUS MICROELECTRONICS

http://www.fujitsu.com/emea/services/microelectronics

6 Recycling

Gültig für EU-Länder:

Gemäß der Europäischen WEEE-Richtlinie und deren Umsetzung in landesspezifische Gesetze nehmen wir dieses Gerät wieder zurück.

Zur Entsorgung schicken Sie das Gerät bitte an die folgende Adresse:

Fujitsu Microelectronics Europe GmbH Warehouse/Disposal Monzastraße 4a 63225 Langen

Valid for European Union Countries:

According to the European WEEE-Directive and its implementation into national laws we take this device back.

For disposal please send the device to the following address:

Fujitsu Microelectronics Europe GmbH Warehouse/Disposal Monzastraße 4a 63225 Langen